# NJ/NJR Series

# **All-around Screw Feeder**

Supports a wider screw diameter than the NSB/NSR series and has greater capacity, making it even more useful.



150 cc

Non-ferrous supported

Manual NJ-23 NJ-45 NJL-23 NJL-45

NJC-23 NJC-45

Robotic NJR-23 NJR-45 NJRL-23 NJRL-45



# • Supports standard bits from various screwdriver manufacturers

- Bit screwdrivers
- Suction screwdrivers

## Large stock

Supports a stock of 150cc.

# Special screws supported

Allows you to stably feed SW screws or those with

# • Long-running operation when combined with screw hopper


Use a screw hopper for long-running unmanned operation.

# Smooth screw feeding

- Provides ongoing, timely feed of screws to match robot operations.
- The NJ type allows for sending out the screw take-out signal through an external outlet.
- The NSR type allows for the sending out of a signal to notify whether a screw is present at a screw take-out point through an external outlet.




NJ Series: Swap rail set (passing plate, rail)



NJR Series: Swap rail set (passing plate, escaper, rail)



\*NJ Series: Swap rail set (retainer plate for countersunk screws)



Sample applications / NJ + RR (rail for robotic devices)

### Swap rails in/out.

This single unit supports a wide range of screws. For example, the NJ-23 supports four types of screw in a single unit. Allows for adjusting the angle of rail inclination based on the screw being used.

# Example usage of combining NJ and RR rails

Use as a horizontal feeder for continuous feed to robotic devices. If you are seeking the same functionality in a different model, please











NJ-23 NJ-45

NJL-23 NJL-45

NJR-23 NJR-45

NJRL-23 NJRL-45

NJC-23 NJC-45

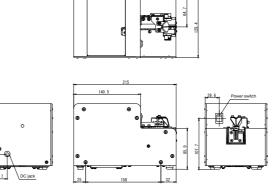
#### Product type

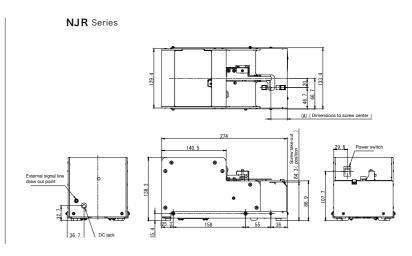
Supported screw diameter (mm)		Mai	n component t	ype		Swap rail set type					
	NJ Series	NJL Series	NJR Series	NJRL Series	NJC Series	NJ Series	NJL Series	NJR Series	NJRL Series	NJC Series	
2.0	NJ-2320	NJL-2320	NJR-2320	NJRL-2320	NJC-2320	R20SET	RL20SET	RR20SET	RRL20SET	R20SET	
2.3	NJ-2323	NJL-2323	NJR-2323	NJRL-2323	NJC-2323	R23SET	RL23SET	RR23SET	RRL23SET	R23SET	
2.6	NJ-2326	NJL-2326	NJR-2326	NJRL-2326	NJC-2326	R26SET	RL26SET	RR26SET	RRL26SET	R26SET	
3.0	NJ-2330	NJL-2330	NJR-2330	NJRL-2330	NJC-2330	R30SET	RL30SET	RR30SET	RRL30SET	R30SET	
3.5	NJ-4535	NJL-4535	NJR-4535	NJRL-4535	NJC-4535	R35SET	RL35SET	RR35SET	RRL35SET	R35SET	
4.0	NJ-4540	NJL-4540	NJR-4540	NJRL-4540	NJC-4540	R40SET	RL40SET	RR40SET	RRL40SET	R40SET	
5.0	NJ-4550	NJL-4550	NJC-4550	NJRL-4550	NJC-4550	R50SET	RL50SET	RR50SET	RRL50SET	R50SET	

#### **Model Diagrams**

Full diagrams of each model can be downloaded from our website.







#### **Specifications**

Model name	NJ-23	NJ-45	NJL-23	NJL-45	NJR-23	NJR-45	NJRL-23	NJRL-45	NJC-23	NJC-45	
Exterior dimensions	134(W)×215(D)×139(H)				134(W)×274(D)×139(H)				134(W)×215(D)×139(H)		
Volume (including the rail)	Approx. 3.7kgf				Approx. 4.4kgf				Approx. 3.7kgf		
Power	AC100V ~ 240V DC15V 1A AC adapter										
Drive motor	DC brush motor										
Overload protection/recovery circuit	0	0	0	0	0	0	0	0	0	0	
External signal line	0	0	0	0	0	0	0	0	0	0	
Brush overload protection mechanism	0	0	0	0	0	0	0	0	0	0	
Yield time	-	-	-	-	Approx. 1.5sec				-	-	
Supported screw diameter	φ 2.0~φ 3.0	φ 3.5~φ 5.0	φ 2.0~φ 3.0	φ 3.5~φ 5.0	M2.0~M3.0	M3.5 ~ M5.0	M2.0~M3.0	M3.5~M5.0	M2.0~M3.0	M3.5~M5.0	
Supported screw under-head length	Up to 18 mm in length		Up to 25 mm in length		Up to 18 mm in length		Up to 25 mm in length		Up to 18 mm in length		
Screw capacity	Approx. 150cc										
Accessories and bundled items Instruction manual, AC adapter, hex wrench, adjusting screwdriver, earth wire											

<sup>\*</sup>If you are looking for equivalent parts for other models, please inquire.